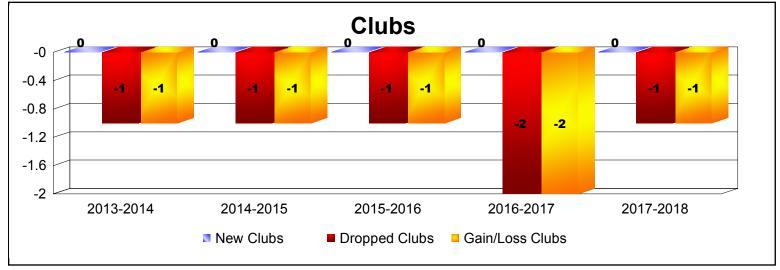
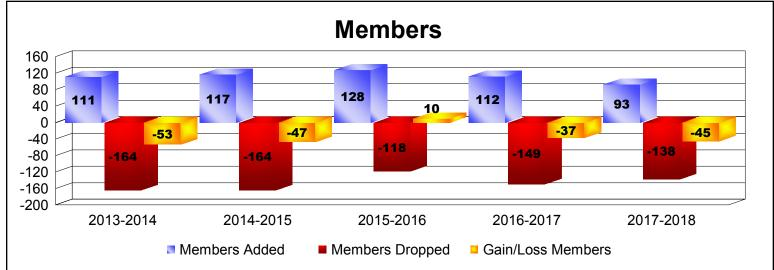
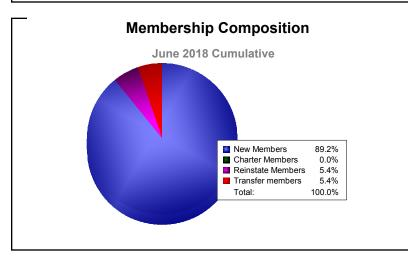
District 11 B2

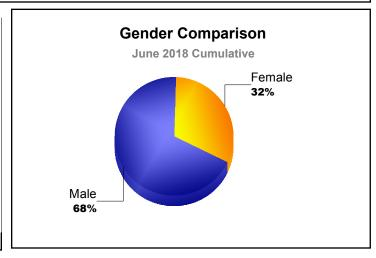
As of June 2018 Cumulative

Year	New Clubs	Dropped Clubs	Gain/ Loss Clubs	New Members	Charter Members	Reinstate Members	Transfer Members	Total Member Added	Total Members Dropped	Gain/ Loss Members
2013-2014	0	-1	-1	98	0	9	4	111	-164	-53
2014-2015	0	-1	-1	105	1	7	4	117	-164	-47
2015-2016	0	-1	-1	92	0	27	9	128	-118	10
2016-2017	0	-2	-2	101	2	5	4	112	-149	-37
2017-2018	0	-1	-1	83	0	5	5	93	-138	-45
Average	0	-1	-1	96	1	11	5	112	-147	-34









MBR0065 Page 1 of 1 8/27/2018 9:21:02AM